

MODEL 007690 Recommended Installation, Maintenance and Inspection Instructions

Remote Siren

IMPORTANTSAFETYINSTRUCTIONS-SAVETHESEINSTRUCTIONSINAREADILYACCESSIBLELOCATION.



WARNING: Cancer and Reproductive Harm - www.p65warnings.ca.gov

MARNING For use with 007 Tank Monitors only.

INSTALLATION INSTRUCTIONS

NOTE: Always adhere to installation / usage instructions and warning. Improper use may result in injury, damage or hazardous spill.

- Connect siren leads to terminals marked "MUTED OUT ON ALARM" on the printed circuit board. Polarity must be observed.
- 2. Connect white lead to (-) terminal.
- 3. For steady siren, connect yellow lead to (+) terminal. For yelp tone, connect red lead to (+) terminal.

Use 18-gauge / 2 conductor wire up to 150 ft (45.7 m) or 14-gauge / 2 conductor wire up to 350 ft (106.6 m) to connect to monitor.

TESTING / MAINTENANCE / INSPECTION



Quarterly

- Remove sensor from tank and manually raise / loser float to verify system goes into alarm mode.
- Confirm all wires are properly connected to control panel.
- Follow all city, state, or federal wiring code requirements as appropriate.
- · Apply city, state, or federal testing regulations as appropriate.

ANY TEST / INSPECTION FAILURE REQUIRES IMMEDIATE EQUIPMENT REPLACEMENT OR REMOVAL FROM SERVICE.

MADE IN THE USA



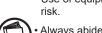
ALWAYS ADHERE TO INSTALLATION / USAGE INSTRUCTIONS AND WARNINGS.

Improper use may result in injury, damage, or hazardous spill.

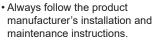




GENERAL WARNINGS / INSTRUCTIONS PERTAINING TO A RISK OF FIRE, ELECTRIC SHOCK OR INJURY TO PERSONS:



- · Use of equipment is at individuals' own
- Always abide and adhere to city, state. and federal regulations regarding use and installation of monitoring equipment.



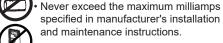
- Always turn off all power to monitor during maintenance activities.
- damaged equipment immediately. · Always report leaks / spills / accidents
 - to appropriate authorities.

Always replace or remove from service

- Always wear appropriate safety equipment during maintenance and inspection activities.
- Always have appropriate fire extinguishing equipment within 5 ft / 1.5 m of tanks.
- Always use Teflon® tape or appropriate thread sealant.



- The tank contents are the sole responsibility of the tank owner.
- Never allow waste product to touch eves or skin.
 - Never install monitors outdoors without proper protection from the elements.
 - Never use on below ground storage tanks.



- Never solely rely on this product; there is no substitute for human supervision.
 - Never to be used as a component of any automatically controlled pump transfer system.



IMPORTANTSAFETYINSTRUCTIONS-SAVETHESEINSTRUCTIONSINAREADILYACCESSIBLELOCATION.

WARRANTY

Husky Corporation will, at its option, repair, replace, or credit the purchase price of any BJE® product deemed to be defective in material and/or workmanship for a period of one (1) year.

Buyer must return the products to Husky®, transportation charges prepaid. The warranty excludes damages due to malfunction, failure to follow manufacturer's installation, operation or maintenance instructions and guidelines, unauthorized modifications or alterations, abuse, or misuse,

The warranty provisions contained herein apply only to original purchasers who use the equipment for commercial or industrial purposes. There are not other warranties of merchantability, fitness for a particular purpose, or otherwise, and any other such warranties are hereby specifically disclaimed.

Husky assumes no liability for labor charges or other costs incurred by Buyer incidental to the service, adjustment, repair, return, removal or replacement of products. Husky is not responsible for any losses (including loss of profits or revenues) incurred by the purchaser during the time necessary to repair the equipment. Husky assumes no liability for any incidental, consequential, or other damages under any warranty, express or implied, and all such liability is hereby expressly excluded.

Husky reserves the right to change or improve the design of any Husky Oil Filter Crushers, Tank Monitors, Tank Gauges, Overfill Alarms, Overfill Accessories, Air Shut-off Valves, Solenoid Valves, and Electronic Drain Valves without assuming any obligations to modify any Husky Oil Filter Crushers, Tank Monitors, Tank Gauges, Overfill Alarms, Overfill Accessories, Air Shut-off Valves, Solenoid Valves, and Electronic Drain Valves previously manufactured.